
Greater Lawrence Area Restoration Program – 'House Ready' Plan

October 5, 2018







PATH TO SERVICE RESTORATION

GENERAL OVERVIEW



"GAS READY"

□ Main Line Replacement

The main gas line that brings gas into the area has been replaced on your street.

□ Service Line Replacement

The line connecting your home or business to the main line has been replaced.

■ Meter Installation

The gas meter that measures gas and regulates flow into your home or business has been installed.



"HOUSE READY"

☐ Assessment

A team will visit your home or business to assess your natural gas appliances and piping and review options.

☐ Repairs and Installation

Upon completion of repairs, we will test natural gas lines for safety, install appliances and you will receive warranty information.

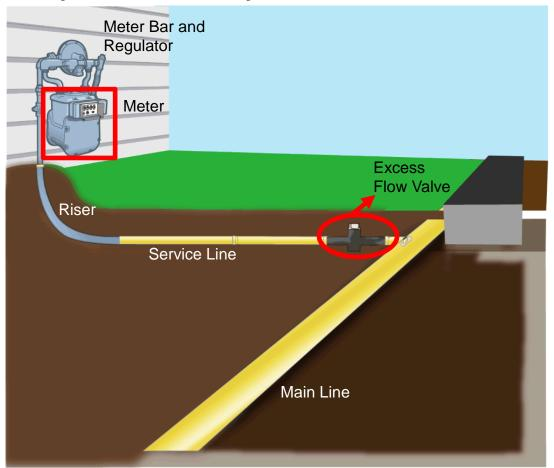


RELIGHT

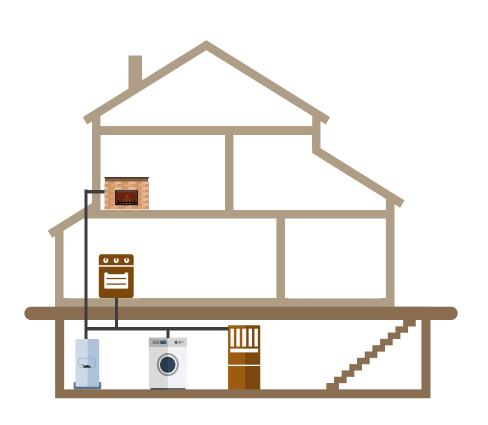
To restore natural gas service to your home or business, all work inside and outside must be completed.

Once Gas Ready and House Ready, a Columbia Gas representative will visit your home or business, perform final safety checks and restore your natural gas service.

'Gas Ready' = Outside Work by Construction Team



'House Ready' = Inside Work by Installation Teams

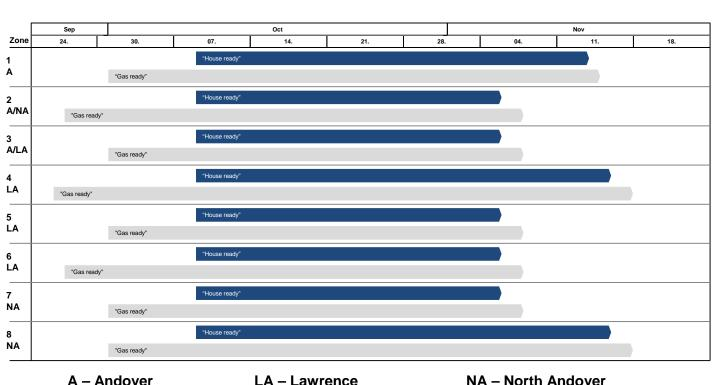


Work inside your home or business is completed, safety checked and available to relight.

Projected 'Gas Ready' and 'House Ready' Schedule

	Sep	Oct					Nov			
Cities	24.	30.	07.	14.	21.	28.		04.	11.	18.
Andover			"House	ready"						
	"Gas ready"									
Lawrence	"House ready"									
	"Gas re	eady"								
N. Andover			"House	ready"						
		"Gas ready	,n							

Projected 'Gas Ready' and 'House Ready' Schedule by Zone and Town



The 'House Ready' Process: Steps Completed by Columbia Gas and Contract Partners

Assess and Install Activities

- Assess your natural gas appliances and piping
- Review and select appliance options
- Disconnect and remove damaged appliances; repair or replace inhome gas lines; connect new appliances to make the home 'Gas Ready'